PUREBEAU



2019/20

Lifting without surgery The Original Made in Germany

Purebeau Jigsaw one fits to another





www.purebeau-pro.com PUREBEAU NEW COSMETIC GmbH Produktion : Vertrieb : Schelung - Mozartstrasse 12 - 13158 Berlin Tel. +46(0)30-41 72 76 11 : Fee 446(0)30-41 72 76 25 PUREBEAU List thr Partner für grancheilchen Schörheit und bieste ein komlettes System inklusive Permanent Make-up, Haustraffung und Anti-Aging Profitieren Sie von HiErd-Equipment aus eigener Herstellung und Iunierten Schulungen und Workshops.

WORKSHOP ELITE / ACTIVE 2017 todos Elite / Active 2017 Frankfurt 1410. Elite / Active 2017 Berlin

Purebeau holistic World of Beauty







Seminar itenary

- Introduction Purebeau Beauty Consultant
- Description of surgery
- Theory Fibroblast
- Preparation & Materials used
- Treatment plan
- After Care Management HydroMask / HydroPad und ColdBlast
- FAQ
- Practice
- Problem Management

Purebeau Fibroblast - Lifting

- •No injectable aesthetic required
- •No cutting of skin
- •No stitches required
- •Very low risk procedure (NO risk of blindness as there is with surgery)
- •Minimal side effects and far less downtime
- •Quick & easy procedure
- •Most patients can return to work the same day
- •No thinning of the skin
- •Significant cost saving

Become Purebeau Pdersonal Beauty Coach – more than only an artist or ethetician !



Purebeau Catalog



by Markus Müller



Fibroblast Gear





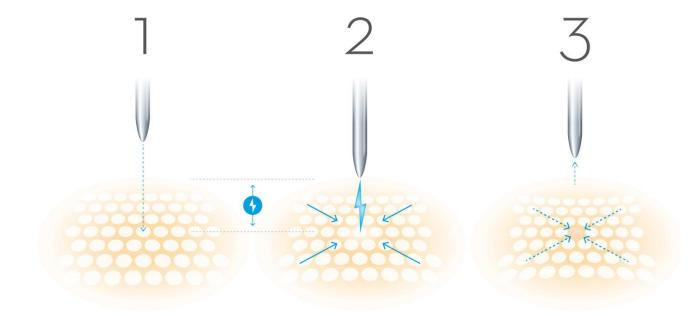








How does Fibroblast work



In the fibroblast handpiece, the electrical energy is converted into an electrostatic and transmitted to the applicator tip by impulse. At the right distance from the skin, oxygen and nitrogen are mixed, and the electrostatic energy produces the plasmatic effusion, which discharges on the skin with thermals. The skin pores open, the superfluous plasma or water evaporates, and with proper fibroblast technique we reach the contraction of the skin, whereby the excess skin dies down superficially and falls in the form of dandruff within the framework of the aftercare. The tightening is generated. At no time does the plasma injection penetrate the skin or cause an internal injury. The treatment is non-invasive. No medical practitioner or medical care is required.



When can we do it and when can t we do it Patchtest Doesn t work

Feel the face structure and skin quality

See how skin react in which direction

Realize skin borders and determine how to work

Which technic is Better for which area



PUREBEAU **IBR** BLAST

with

Lymph jam (Eyebags)

Deep fat

Tense skin

Heart beater Any medical reasons

Nerve problems

Purebeau Fibroblast - Lifting



PUREBEAU FIBROBLAST

Hautstraffung ohne OP

PUREBEAU revolutioniert seinen ganzheitlichen Ansatz zur natürlichen Vollendung von Schönheit mit einer neuen bahnbrechenden Methode, dem PUREBEAU FIBROBLAST.

Funktionsprinzip

Das PUREBEAU FIBROBLAST-Handstück erzeugt an seiner Spitze einen winzigen, sogenannten Plasmablitz. Dieser Blitz springt von der Spitze auf die Haut über und lässt sie dort in einem winzigen, mirkomillimetergroßen Punkt oberflächlich verdampfen. Dieser oberflächliche Punkt zieht in seiner unmittelbaren Umgebung die Haut minimal zusammen.

Es werden diverse Punkte eingebracht und erzeugen ein Reduktionsraster, welches je nach Areal unterschiedliche Muster und Einbringungsfolgen benötigt. Durch ihre Vielfalt und Anordnung können diese Punkte Hautüberschüsse egalisieren: Ergebnis: das betreffende Hautareal wird deutlich gestrafft.

Vorteil des revolutionären Liftingeffekts

- 1. Im Gegensatz zu einer konventionellen OP kann nicht "überliftet" werden, sondern es wird nur der natürliche Hautüberschuss minimal-invasiv reduziert.
- 2. Das 1:1-Ergebnis ist direkt während der Behandlung sichtbar und bleibt nach Abheilung lange Zeit bestehen.
- 3. Das PUREBEAU FIBROBLAST-Handstück kann an vielen der PUREBEAU Permanent Make-up Geräte betrieben werden.



www.purebeau-pro.com www.purebeau-academy.com

8

RIBUTION



Before Treatment

Careful Discussions regarding the clients reasons for wanting treatment are extremely important before beginning. You must also make sure that this treatment can deliver the results that they are seeking to achieve.



A medical history must be taken to make sure that there are no reasons why the clients should not undergo treatment

They must sign a consent form to say that they have understood the benefits and risks

Consultation

This is an opportunity to learn about the clients history and any possible contraindications

What should a thorough consultation include?

- Full details of skin type and history
- Lifestyle
- Ensure the client has realistic expectations
- Allow them to answer questions
- Explain the treatment
- Explain the aftercare and downtime
- Explain the frequency of treatments
- Treatment cost
- Ensure the client is not contra-indicated

Fitzpatrick Skin Typing

TABLE A2: ENVIRONMENT CANADA SKIN TYPES AND REACTION TO THE SUN

SKIN TYPE	SKIN COLOR	HISTORY OF TANNING & SUNBURNING
I	White	Always burns easily, never tans
II	White	Always burns easily, tans minimally
III	Light Brown	Burns moderately, tans gradually
IV	Moderate Brown	Burns minimally, tans well
٧	Dark Brown	Burns rarely, tans profusely
VI	Black	Never burns, deep pigmentation

Treatment Procedure

- Cleanse treatment area
- Gather photo evidence
- Apply pre cream
- Remove section of cream and ensure area is dry
- Preform one shot test to check client's sensitivity
- Carry out 1 area sit client up take photo (optional for better 'after' photos)
- Follow on with other side
- Apply cold compress
- Apply tinted make up and SPF
- Explain aftercare





Treatment plan

- Cleaning with Octenisept & compresses, no other cause inflammable reactions
- Numbing ca 40 45 pre , with clear fresh tape airtightened after spray you may
- numb again Take off of EMLA area wise and start fibroblasting

Working time per area is approx 10 - 15 min, start numbing area 1 and 10 – 15 min later working time 2 to avoid loss of numbing. Clean with Octenisept and cold bit wet kompresses out of cooler. For first day use Tyrosur Powder or Gel, Lavendel Oil or Bio Cocos fat if needed after HydroMask or HydroPad. And ColdBlast, which still works for fast rejuvination and kills bacteria. After that use the next days always the after care with SPF and cool with cold compress. After care has to be taken until the Skin Is completly healed. There will be some swelling for another 3-4 days on the treatment area. A lymph drainage might help. After Care Mineral Powder will cover the area and shelter it as well. Take SPF and after Care as often you feel and as long as the healing is not finsihed. Don t work too long and too hard on the skin, to avoid a hyperpigmentation Or long healing periods. We recommand using Collodial silver liquid to clean the area and put one layer on before you use the Fibroblast After Care and the mineral powder to cover. This has to be done several times a day as you may feel dryness. Good versus swelling is Lyphmdiaral.





Pre & After Care













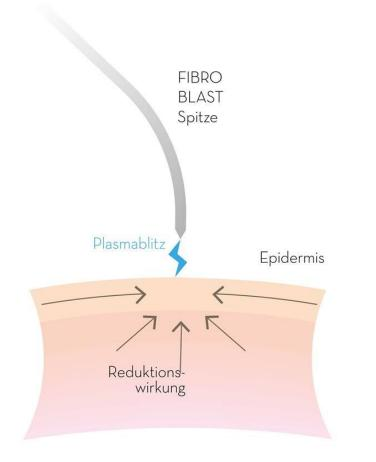
After Care – first aid

Purebeau HydroMask & Pads & ColdBlast



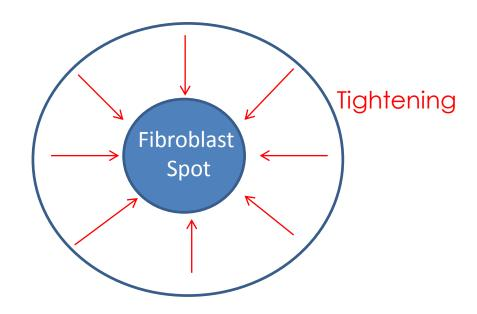






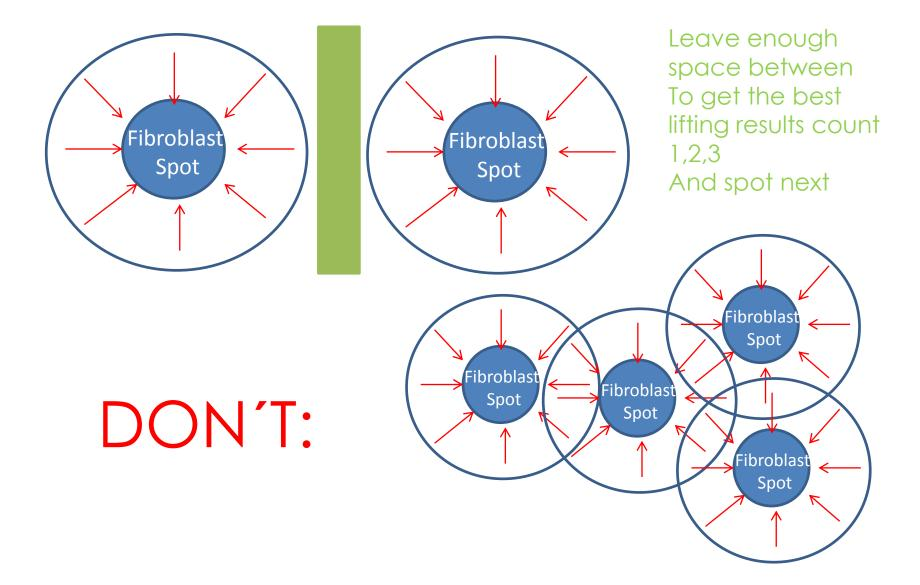


Reaction radius

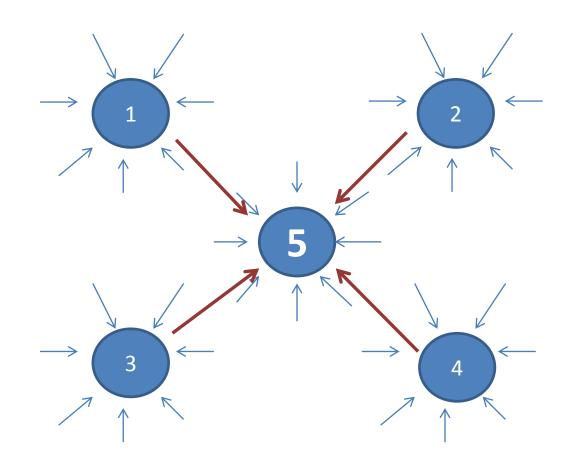




Fibroblast Spoting



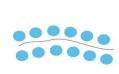




Example. Watch purebeau Fibroblast on Youtube or purebau

purebeau Fibroblast Technic





FALTEN SPOTTING







Where do we start upper lid and how to work the wrinkle away

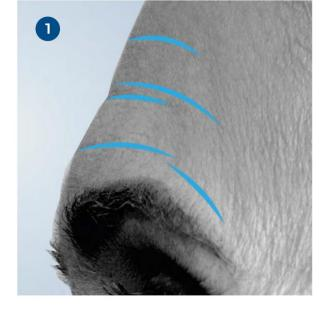


Fibroblast the highest or lowest point to optimize lifting



Fill in Fibrotechnic









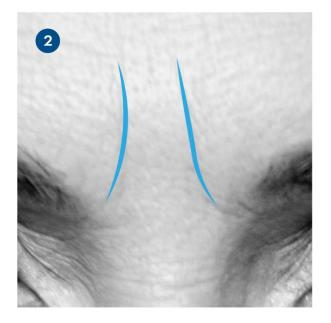
6) Unterlid

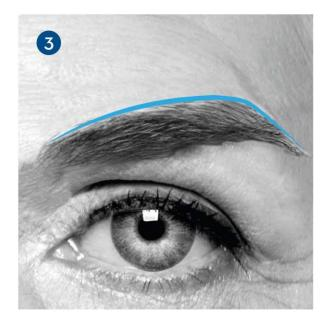


7) Nasenfalten 8) Nasolabialfalte 9) Mundfalten

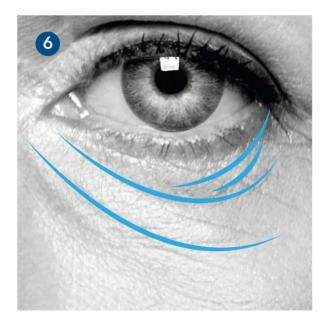
10) Kinnfalten 11) Doppelkinn 12) Halsfalten

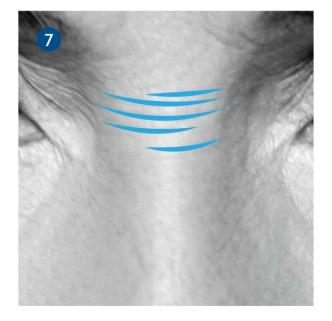
2) Zornesfalten 3) Augenbraue heben





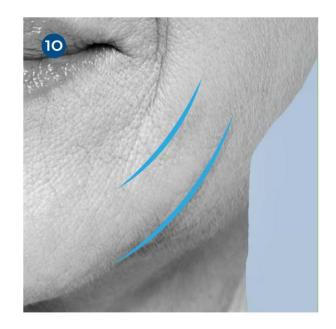


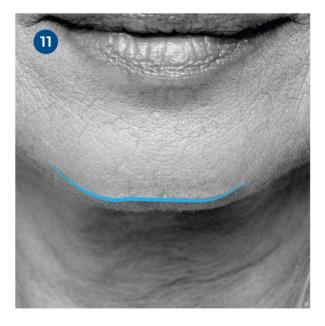


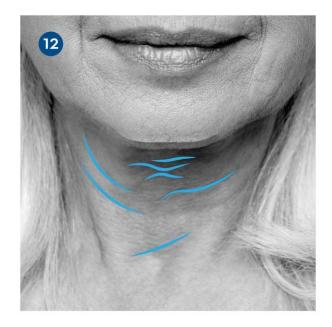














Treatment book















Wrinkle technic











Area: Breast Age: 62 Two days after one treatment





Area: Cheek Age: 56 One day after one treatment

Parts my work





Area: Neck Age: 60 Five days after one treatment





Area: Neck Age: 55 Two days after one treatment





Area: Stomach Age: 53 Six days after one treatment





Area: Forehead Age: 62 Four days after one treatment





Area: Eyes Age: 54 Five days after one treatment





Area: Upper Lip Age: 62 An hour after one treatment





Area: Cheek Age: 56 A day after one treatment





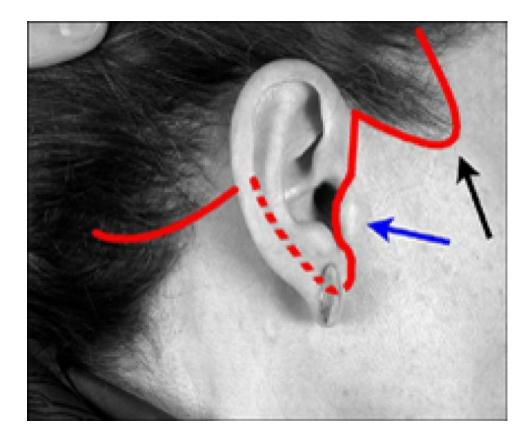
Area: Neck Age: 49 Six days after one treatment

Fibroblast Treatments



Mini Face Lift

- Apply the normal pre-treatment routine before carrying out the aesthetic treatment.
- Mini-facelift by using fibroblast is usually carried out by applying the skin tightening where the skin would be pulled during a normal face lift procedure, which is close to the ear as shown in the video above.
- It is important not to manage the client expectations of this type of procedure, because the improvements will only be minor and cannot be compared to the dramatic results achieved with surgery. However since, the localised skin tightening effects of electrical arcing are cumulative, repeating the treatments a number of times will lead to good results.







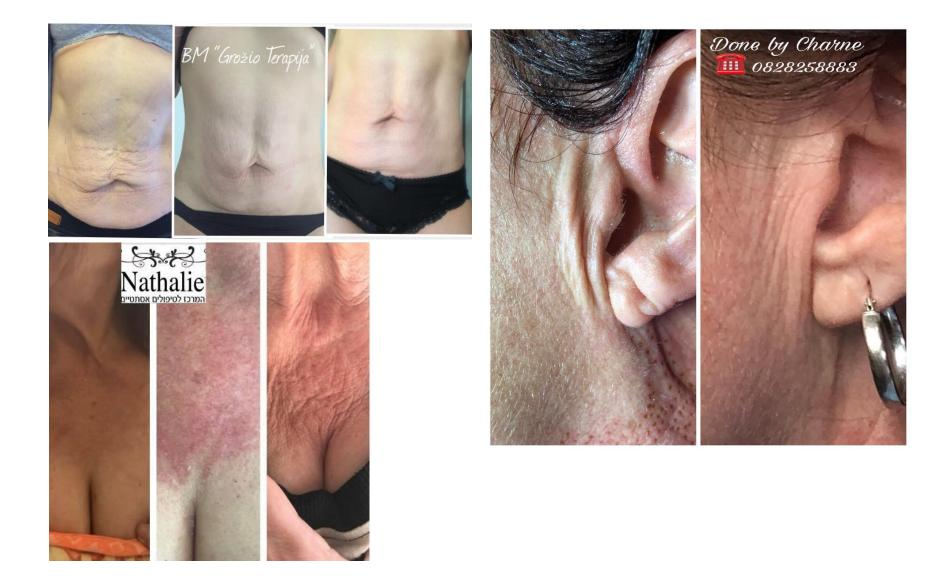
Area: Ear Age: 58 A day after one treatment

Fibro Lifting Face

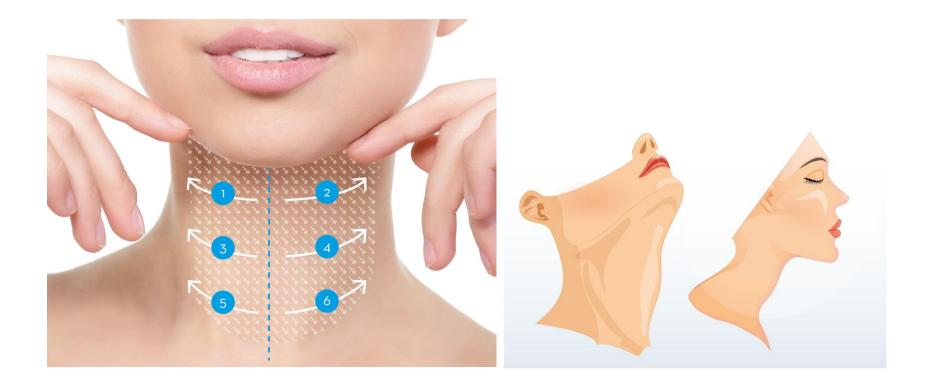




Fibrolifting



Spraytechnic



Neck Lifting by Fibroblast Spraytechnic

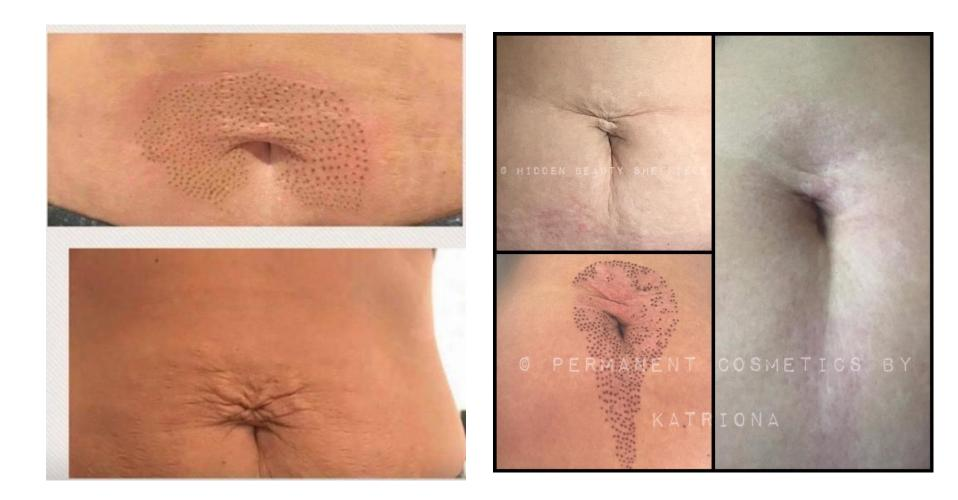


Combiblast





Fibroblast Body Check



Fibroblast Treatments





Fibroblast Treatments





Dragonblast



 There are various areas which can be treated in various forms. To check for the right direction you can stretch with your fingers and play the skin flow.



Removing Moles

- Mole checked first
- Spray Operation
- Start burning the top of the mole with the equipment
- Wipe off the carbon residues after each burst to appreciate the level you have reached.
- Repeat the process until you have almost reached the surrounding skin level.
- Every now and then the tip of the electrode will become clogged with carbon residues, at that point
- Soothing product and antiseptic immediately after the removal.

Removing Syringoma Syringomas come in many different shapes and colours, they can

- Syringomas come in many different shapes and colours, they can be oval, dome shaped or round. Periorbital Syringomas can be both clustered unevenly in one region only or quite well distributed throughout the area of the skin around the eyes or the eyelids.
- Periorbital Syringoma are skin-coloured or yellowish firm rounded bumps, 1-3 mm in diameter.
- Apply the spray mode to simply levelling the Syringoma off with the surrounding skin as shown in the video above. Remember to wipe off the carbon residues from time to time, preferably after every spraying operation.

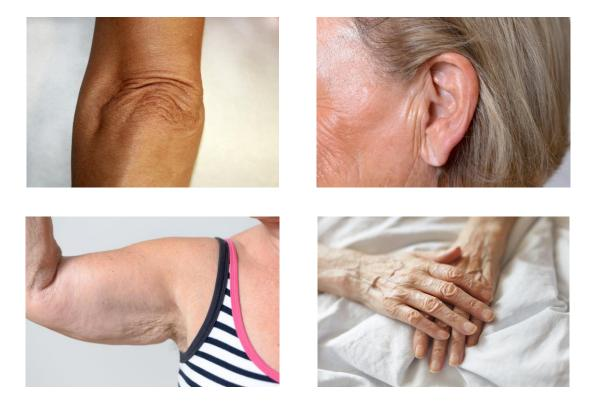
Removing Skin Tags

- Apply the electric arc on top of the skin tag and work all the way down until you have **almost** reached the base of it (skin level).
- At that point if you have not already done so, reduce the power level of the device to the minimum to allow the greatest degree of precision.
- Continue to wipe the carbonisation off the skin tag until you have levelled it off with the surrounding skin. Remember to wipe off the carbon residues from time to time to allow you to see the level you have reached.



In case the skin tag you are removing is particularly large you can apply the arc onto an area of the skin tags itself close to skin level. Once the skin tag has become detached, you can then proceed to level off the remaining skin tag residues with the surrounding skin in order to accomplish good results

The future of the fibroblast treatment



Starting to implement the vision



Client consence form

Declaration of Consent for the PUREBEAU FIBROBLAST-Treatment



Seite 1 von 2

Declaration of Consent for the PUREBEAU FIBROBLAST treatment

Oyes One I have been personally advised by the handler about the type, kind and purpose of the treatment, including information about possible anesthetization.

I was thoroughly informed about the required behavior, as well as the necessary sun protection before and after

the treatment, and pointed out possible complications before and after the treatment.

In doing so, my personal situation was sufficiently discussed, as well as realisitc treatment results. I have received, read and understood the leaflet with general information for the patient on treatment and after-treatment. I was also able to ask all the questions I was interested in. These were answered and understood by me i.e; Specific personal risk factors of the patient (medication, operations, sensitivity to light, especially disorders):

disease?

In ordert to be able to perform your FIBROBLAST treatment optimally, we ask you to answer the following questions:

 Oyes Ore Are you HIV positive?
 Oyes Ore Are you allergic, if yes against what?

 Oyes Ore Were you or will you be treated with cortison during the treatment?
 Oyes Ore Do you take blood thinning drugs?

 Oyes Ore Do you suffer from heart problems
 Oyes Ore Do you have a healing disorder?

Oyes One Do you take medication on a _____ regular basis?

⊖yes ⊖no Do you have a pacemaker?

⊖yes ⊖nol would like an allergy test (surface-anesthesia) Oyes One You are of age, and in full possesion of your mental state and do not have a legal guardian and make your own responsible decisions.

Oyes Ono Do you suffer from Herpes?

Over One Infectiuous diseases, if yes, which

Declaration of Consent for the PUREBEAU FIBROBLAST-Treatment



Seite 2 von 2

2) Areas of application with PUREBEAU FIBROBLAST

- Age-warts (seborrheic keratoses), Fibromas (predunculated wart), skin-colored nevi (dermal nevi), viral warts, age spots (lentigines) and light damaged skin (actinic precanceroses)
- ▷ fat deposits under the skin of the eyelids (Xanthelasms)
- scars, acne scars
- ▷ wrinkle smoothing, eyelid lifting

3) Risks

Even if the therapy is caried out in the correct manner there are certain risks, which are listed below:

- Intolerance of the local anesthetic (cream form or local injection)
- ▷ Wound infection / wound healing disorders /scarring (extremely rare)
- Pigment disorder (hyper hypopigmentation) / a sunscreen with a high filter SPF 50 should be used for at least 2-4 weeks.

4) Declaration

I am aware that a guarantee cannot be given for the results of the treatment. I have also been informed about the necessity of additional treatments (fee required), which may be necessary to achieve the desired results.

Nevertheless, I agree to carry through with the above described treatment. I have been given sufficient time and opportunity to overthink my decision and I do not have any further questions, as all of my questions have been answered completely and thoroughly understood.

I have received and read the patient information. I will follow the instructions. I agree to the fibroblast lift treatment after sufficient lime for consideration.

O I agree to the procedure with the PUREBEAU FIBROBLAST immediately and waive a 24-hour consideration period.

Signature Client

Place/Date

Signature Professional

Law judgement

SEGELKEN & SUCHOPAR

RECHTSANWALTE

SEGELIKEN & SUCHOFAR	KURPORSTENDAMM 44	10719 BERLEN

PUREBEAU New cosmetics GmbH

Mozartstraße 12 13158 Berlin

SECRETABLED FRAD OUTH FRAD OUTSFE ZENTRALE: (030) 226 28 70 PAX: (030) 226 28 755 EMAIL: BERLINGSBUUDF

BERLIN, 12.12.2016

ANSPERCHPARTNER: RANAU

BRILIN DR. CLIFF MEESENRING³ STEPAN NAU³ CORNELLA SAURE³ ALEXANDER IBSCH THOMAS DIRES IN KOOPERATION MIT PROF. DR. 1078. CARATEIN KUNKER (OF COUNSEL)²

KURPERSTENDAMM 44

10719 BERLIN TEL (839) 226 28 70 FAX (830) 226 28 755 C-MAIL BERLINGBERLI

RAMBURG HANS-HELMOT SECELKEN † 2010 THOMAS WARCEL SUBANNE REFERENCES DR. HERO SAUE LL.M LL+ JAN THEOR ⁵⁴

THOMAE MÄIZER." DR. 148 ALDEKS, LL.M. DR. ANDRESS, LL.M.

MWALL 7

BADAWALL 7 "Obrasechaus" 20459 Hannicho The. (040) 376 80 50 FAX (040) 362 071 B-MAIL HAMBORIO SERVIZE

purebeau new cosmetics GmbH - Fibroblast unsere Akte: 30-00865/16 58/58

Sehr geehrte Frau	Hundertmark.
sehr geehrter Herr	Hundertmark,

wir kommen zurück auf die von Ihnen aufgeworfene Frage, ob die von Ihnen beabsichtigte purebeau Fibroblast - Behandlung eine erlaubnispflichtige Tätigkeit im Sinne von § 1 Abs. 1 Heilpraktikergesetz (HPG) oder einer Erlaubnis freie kosmetische Behandlung darstellt.

Ihren Angaben zu Grunde wird im Fibroblast-Pen Gleichstrom in einen elektronstatischen Impuls umgewandelt, der sich auf die einmal verwend-Minimer, sweatstupe bare sterile Fibroblast-Nadel Überträgt. Hierbei entsteht um die Fibroblast-Nadel ein Stickstoff- und Sauerstoffgemisch, dass sich bei korrektem Abstand zur Haut in einen sog. Plasmablitz entlädt. Die Sauerstoff- und Stickstoffmoleküle legen sich oberflächlich auf die Epidermis und sorgen für das Schmelzen des Plasmas und die Straffung der Haut. Das Ablösen der

DEUTSCHE BANK PGK AG KONTO-NR. 0922 062 BLZ 100 700 24 DRC: DEUTDEDBEER - BAN: DE 85 10070024 0092206200 USI-MN:: DL 118 922 994

SEGELKEN & SUCHOPAR

überschüssigen bzw. abgestorbenen Hautpartikel entsteht durch die beschleunigte Regeneration mittels Sauerstoff und Neublidung der Fibrobiasten, d.h. Zellen, die ein Hauptbestandteil des Bindegewebes sind und eine wichtige Rolle im Aufbau der Extracellulärmatrix spielen. Eine über die abgestorbenen Bestandteile der Haut hinausgehende Wirkungstiefe findet nicht statt.

Saile 2

Nach § 1 Abs.1 HPG bedarf derjenige, der "Heilkunde" ausüben will, ohne als Arzt bestallt zu sein, einer Heitpraktikererlaubnis.

Das Heilpraktikergesetz definiert in § 1 Abs.2 HPG Den Begriff der "Heilkunde". Danach übt derjenige Heilkunde aus, der berufs- oder gewerbsmäßig im Bereich der Feststellung, Heilung oder Linderung von Krankheiten, Leiden oder Körperschäden bei Menschen tätig ist. Die einzelnen Tätigkeiten, d.h. Feststellung, Heilung oder Linderung, sind durch Rechtsorechung definiert worden. Unter der Tätigkeit "Feststellung" ist danach die Untersuchung von Menschen mit dem Ziel zu verstehen, ob eine Krankheit vorliegt. Unter der Tätigkeit "Heilung" versteht man die abschließende Beseitigung eines Zustandes, der nicht der Norm entspricht. Unter der Tätigkeit "Linderung" hingegen ist eine Verbesserung eines Zustandes, der nicht der Norm entspricht, zu verstehen.

Die Fibroblast - Bohandlung ist auf die Straffung der Haut und insofem auf die Beseitigung altersbedingter Falten im Gesicht ausgerichtet. Bei dieser Symptomatik handelt es sich nicht um einen von der Norm abweichenden Zustand im Sinne des Heilpraktikergesetzes. Zwar ist der Begriff der "Krankheit" im Sinne des Gesetzes weit zu verstehen. Hierunter sind aber jedenfalls nicht normale Funktion-und Leistungsschwankungen zu verstehen, denen der Körper von Natur aus ausgesetzt ist. Unter "Leiden" sind lang anhaltende, häufig kaum oder nicht mehr therapeutisch beeinflussbare Funktionsstörungen und unter "Körperschäden" sind alle grundsätzlich irreparablen, nicht krankhaften Veränderungen des Zustands oder der Funktion des Körpers, einzelner Organe oder Organteile zu verstehen Dieser Systematik folgend stellen altersbedingte Falten keine Krankheit, kein Leiden und keinen Kömerschaden dar

SEGELKEN & SUCHOPAR

Safe 2

Unter Bezugnahme auf die Rechtsprechung, so z.B. OVG Lüneburg, Urteil vom 20. Juli 2005 - 8 LC 185/04, geht der Schutzzweck des Heilpraktike gesetzes über das Vorstehende jedoch noch hinaus. § 1 Abs.1 HPG ziet nämlich auch auf Schutz der menschlichen ab. Unter Berücksichtigung dieses weitergehenden Schutzzweck der Norm sollen auch solche Tätigkeiten der Erlaubnisoflicht unterfallen, die rein aus kosmetischen oder äs thetischen Gründen erfolgen, aber bei unsachgemäßer Ausführung zu erheblichen Körperschäden führen könner Die fachgerechte Fibrobiest - Behandlung führt nach Ihren Ausführungen

zu keinerlei erheblichen Körperschäden. Auch eine unsachgemäße Fibroblast - Behandlung birgt wohl lediglich ein minimales Gefährdungspoten tial. Wenn aber selbst bei unsachgemäßer Ausführung keine erheblichen Körperschäden zu befürchten sind, dann bedarf es unter Berücksichtigung des Grundsatzes der Verhältnismäßigkeit nicht einer Erlaubnis nach dem Heilpraktikergesetz

Bei weitergehenden Rückfragen stehen natürlich jederzeit geme zur Verfigung.

Mit freundlichen Grüßer Stafap Nau Rechtsan

Law judgement & Lymphdrainage

ENGLISH TRANSLATION OF THE JURISDICTION OF FIBROBLAST FOR COSMETIC TREATMENT by Segelken & Suchopar advocates

We come back to the question if the purebeau Fibroblast treatment requires a license in accordance to § 1, pt.1 of the non-medical Practitioners Act, or if it is a cosmetic treatment.

According to your information the Fibroblast Pen converts a direct current into an electrostatic impulse, which is transmitted to the sterile disposable applicator, thus creating an oxygen – nitrogen mix and with the correct distance to the skin discharges a plasma flash. The oxygen-nitrogen molecules shrink the plasma, causing the skin to tighten leaving a soft crust of dead skin which slowly flakes off due to by the fast rejuvenation caused by oxygen and the renewal of fibroblast, i.e. cells which play a main roll in the renewal of the extracellular matrix. At no stage do we have an invasive impulse going deeper than the upper layer of dead skin.

The electrostatic impulse is n ot a laser or an IPL, non-invasive and is free of any contraindications operated by authorized and educated personal.

According to §1, part 1 of the non-medical Practitioners Act a person wanting to "heal" without being a doctor must have a certification as a natural health practitioner. This law defines in §1, pt. 2 th "art of healing". Accordingly, one who is finding, healing or treating illnesses, ailments or bodily injury is a licensed practitioner. These subjects are well defined in this law. "Detection", is determining if an illness is given. "Healing" is a conclusive elimination of a condition, which is beyond the norm.

The fibroblast treatment concentrates on the lifting of skin and wrinkles, caused by normal human aging. Under this aspect it is not a condition according to the Practitioners Act. The subject of illness has a wide aspect. Under this, it is definitely not the normal functional and performance fluctuations, which the body is subject to by nature, to be understood.

"Conditions" are long lasting and non-therapeutically repairable malfunctions, and "illnesses" are to be understood as malfunctions of body, organs or parts of organs.

Systematically speaking is that age-related wrinkles are not an illness, condition or bodily injury.

In reference to the judgment of the court in Lüneburg from July 20.2006 - 8 LC 184/04, is that the protective purpose reaches further than the preceding. §1, pt. 1 of the non-medical Practitioner Act targets the protection of the human condition.

Under consideration of this protective purpose should such treatments, which are carried out only for cosmetic or aesthetic reasons, fall under the required licensing- but with incorrect use cause significant bodily injury.

The professional Fibroblast treatment is not causing any contraindication or risk if carried out by a trained esthetician. Even an inappropriate treatment cannot cause severe damage. In accordance to this there is no approval necessary by the non-medical Practitioners Act.

Manuelle Lymphdrainage für Fibroblast

- 1. 20x Pumpen am Schlüsselbein
- 2. 20x Ausstreichen am vorderen Hals
- 3. 20x Ausstreichen neben der Wirbelsäule am Nacken
- 4. 20x Ausstreichen mit flacher Hand an den Ohren
- 5. 20x Ausstreichen neben der Nase
- 20x Ausstreichen von innerem Augenwinke nach außen (unter der Augenbraue)
- 7. 20x Ausstreichen unter dem Auge von Innen nach Aussen

(unterhalb des Auges)

- 8. 20x Ausstreichen Naso-labial nach lateral
- 9. 20x Ausstreichen Ohr
- 10. 20x Pumpen am Schlüsselbein

Complications caused

- 1. Insufficient clarification of the customer
- 2. Incorrect fibroblast in length and shape
- 3. Failure to comply with the management plan
- 4. Deferred aftercare with other aftercare products
- 5. second treatment too early scheduled
- 6. Omitted problem management

How hyperpigmentation is caused

Hyperpigmentation by hormones, see Melasma.

These pigment spots are almost always found in the face, almost only in women

Age spots, sun spots These hyperpigmentation can be found, for example,

On the back of the hand, and in the face, usually a few millimeters to centimeters large flat spots

Brown pigmentation after previous skin inflammation, eg neurodermatitis, psoriasis, lichen ruber ...

These pigment spots can occur all over the body, usually as a blurred dark coloration of larger skin areas

Hyperpigmentation after sun or UV rays (natural or excessive tanning): often after sunglasses as spotted tanning of the shoulders

Adverse effects in case of insufficient sun protection after laser treatment or peeling: as darkening of the lasered areas

Hyperpigmentation after insect bites or other skin infections: often on the lower limbs with pea-shaped hardening of the skin

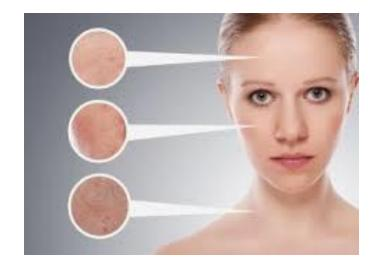
Internal disease (eg adrenal disease, tumor, malocclusion): usually as uniform brown coloration of the whole skin

Side effects of perfume / plant juice + sun: often on decoll tea, arms or face after spraying of perfume or gardening

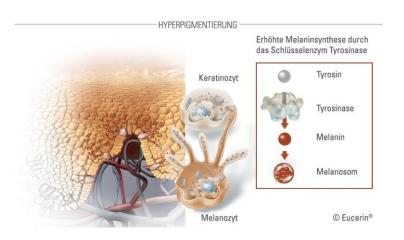
with plants and subsequent tanning

Light or dark spots on the upper body with fine scaling: caused by the brackish mushroom

Hyperpigmentation







How to prevent Hyperpigmentation

- By working gentle
- By using our Fibroblast technique in the appropiate rhythm
- By using frequently the appropiate Fibroblast After Care
- By applying as add on cleaner and layer below the After Care from Fibroblast Colloidal silver

Collodial silver

- In the case of skin rashes, the skin can be rubbed with a paper towel impregnated with colloidal silver or impregnated cotton wool.
- When the eczema is closed, the skin can be rubbed with a paper towel impregnated with colloidal silver.
- In the case of open wounds, the wound area can be sprayed with colloidal silver in order to avoid pressure and material contact.
- In pressure sensitive injuries such as sunburn or light burns, the colloidal silver can be sprayed on.
- For pimples, colloidal silver can be used like a facial water.
- In the case of furuncles or badly healing wounds, a patch or dressing with a compress impregnated in colloidal silver may be applied.
- Where to buy: Amazon / pharmacies / concentration 25 ppm 40 ppm

How to remove hyperpigmentation

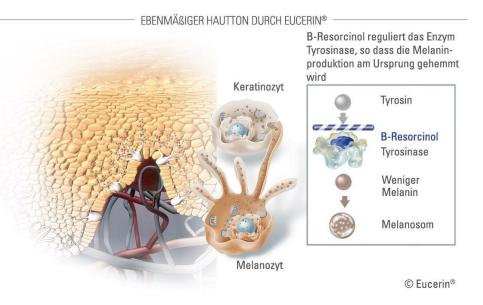
Removal - laser treatment, high-energy light pulses or chemical peeling destroy the excessively pigmented skin cells and reveal new skin without discoloration.

However, these methods can be costly and invasive and can degrade the skin image. Potential side effects include

inflammation, irritation, and burning.




Eucerin Even Brighter, which contains B-resorcinol, has been shown to lighten dark spots within four weeks. Skin irritation rarely occurs.



Attention

Affected persons should note in any case that: The UV rays in the sunlight are a great influence factor of the skin. Sun exposure will probably intensify the symptoms. So, not only the sun should be avoided, but it is also recommended to apply a sunscreen with a high SPF and a broad spectrum of effects within the scope of daily cleaning, clarification and care. No improvements can be expected from today to tomorrow. It can take several weeks before a noticeable difference occurs in a treatment, so consistency, patience and tenacity are required. Post-inflammatory hyperpigmentation may require medical treatment. If the size, shape or color of dark spots is a concern, it is a good idea to contact a dermatologist or pharmacist.



"Beauty is the greatest of human powers"!



Learn more with purebeau